# Common mode Noise Filters with ESD Suppressor

Type: **EXC14CS** 



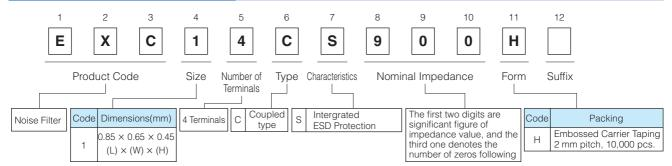
#### **Features**

- ◆ Provides EMI Filtering and ESD Potection (L 0.85 mm×W 0.65 mm×H 0.45 mm)
- ESD and noise suppression of high-speed differential transmission lines with little influence of waveform rounding on signal transmission
- High Common mode attenuation in the range between 700 MHz and 1 GHz (RF band)
- Strong multilayer/sintered structure, excellent reflow resistance and high mounting reliability
- Lead, halogen and antimony-free
- RoHS compliant

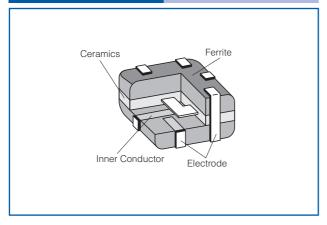
#### **Recommended Applications**

- Smartphones, Tablet PCs and DSC
- ESD and noise suppression of high-speed differential data lines such as MIPI and USB

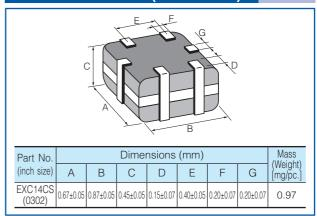
### **Explanation of Part Numbers**



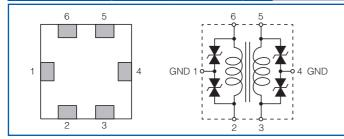
#### Construction



#### Dimensions in mm (not to scale)



#### **Circuit Configuration(No Polarity)**



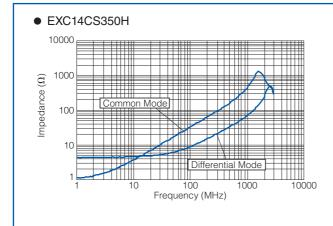
The pin numbers shown here are for reference purposes only. Confirm the actual pin number arrangement with the exchanged specification documents.

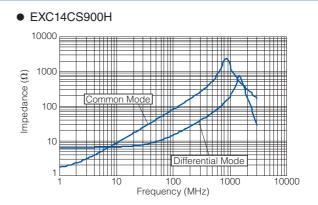
## Ratings

Part Number	Impedance (Ω) at 100 MHz		Rated Voltage	Rated Current	DC Resistance
	Common Mode	Differential Mode	(V DC)	(mA DC)	$(\Omega)$
EXC14CS350H	35 Ω±30 %	15 $\Omega$ max.	5	100	2.0±30 %
EXC14CS900H	90 Ω±20 %	20 $\Omega$ max.	5	100	3.3±30 %

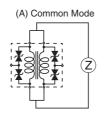
● Category Temperature Range -40 °C to +85 °C

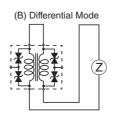
## **Impedance Characteristics (Typical)**



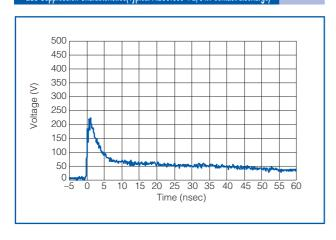


Measurement Circuit

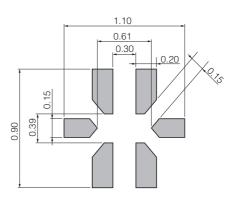




# ESD Suppression Characteristics(Typical: IEC61000-4-2, 8 kV contact discharge)



# Recommended Land Pattern Design in mm (not to scale)



■ As for Packaging Methods, Soldering Conditions and Safety Precautions,
Please see Data Files